
ELECTRA WALL LIGHTING INTERIOR



ELECTRA is an minimal applique with LED lamp GU10 or LED CHIP. It is ideal for hotels, reception halls, bars, restaurants, houses etc.

Technical Features

- Body from aluminium profile painted electrostatically in selected colour or plated.
- Mounting base from aluminium, painted electrostatically in selected colour or plated.

For LED Version

- Pure light without IR/UV radiation.
- Operation life: 50,000 hours with efficiency > 80% of the initial luminous flux (L80B10).
- Connection for operation with 230V/50Hz.

Upon request:

Available with highest colour rendering index (CRI)

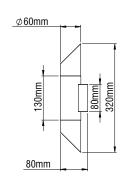
/ 484 / www.petridis-lighting.gr

ELECTRA

WALL LIGHTING INTERIOR

ELECTRA 1







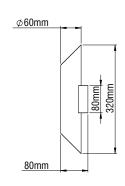


- Aluminium body.
- Opal PMMA diffuser.
- 230V/50Hz.
- Dimmer Phase Cut.
- CRI: min. 80 / SDCM: 3
- Luminous Efficacy: 122 Lm/W at 4000 K 115 Lm/W at 3000 K

Code	Description	Kg
85930■	ELECTRA 1 LED Up/Down 4W+4W Warm	0,800
85931■	ELECTRA 1 LED Up/Down 4W+4W Neutral	0,800

ELECTRA 2







- Version for PAR 16 LED GU10 or LED CHIP.
- Aluminium body.
- 230V/50Hz.
- Dimmer Phase Cut (for LED CHIP version).
- CRI: min. 80 / SDCM: 3
- Luminous Efficacy: 122 Lm/W at 4000 K 115 Lm/W at 3000 K

Code	Description	Kg
85935■	ELECTRA 2 Up/Down 2xGU10	0,700
85933≣	ELECTRA 2 LED Up/Down 4W+4W Warm	0,800
85934≣	ELECTRA 2 LED Up/Down 4W+4W Neutral	0,800




www.petridis-lighting.gr / 485 /

ELECTRA WALL LIGHTING INTERIOR



ELECTRA WALL LIGHTING INTERIOR



www.petridis-lighting.gr / 487 /